

Features

- Surface Mount SMA package
- Breakdown Voltage: 6.8 to 250 volts
- Power Dissipation: 400 watts
- RoHS compliant* and halogen free**
- AEC-Q101 compliant***

Applications

- Protection of power buses
- Protection of I/O interfaces
- Overvoltage transient protection
- Telecom, computer, industrial and consumer electronics applications

P4SMA-Q Transient Voltage Suppressor Diode Series

General Information

The markets of portable communications, computing and video equipment are challenging the semiconductor industry to develop increasingly smaller electronic components.

Bourns offers Transient Voltage Suppressor Diodes for surge and ESD protection applications, in compact chip package DO-214AC (SMA) size format. The Transient Voltage Suppressor series offers a choice of Breakdown Voltages from 6.8 V up to 250 V. Typical fast response times are less than 1.0 picosecond for unidirectional devices and less than 5.0 picoseconds for bidirectional devices.

Bourns® Chip Diodes conform to JEDEC standards, are easy to handle with standard pick and place equipment and the flat configuration minimizes roll away.

Maximum Ratings (@ T_A = 25 °C Unless Otherwise Noted)

Parameter	Symbol	Value	Unit
Peak Pulse Power Dissipation ($T_P = 1 \text{ ms}$) (Note 1,2)	P _{PK}	400	Watts
Peak Forward Surge Current 8.3 ms Single Half Sine Wave Superimposed on Rated Load (JEDEC Method) ^(Note 3)	IFSM	40	Amps
Instantaneous Forward Voltage @ 25 A (For Unidirectional Units Only)	V _F	3.5	Volts
Operating Temperature Range	TJ	-55 to +150	°C
Storage Temperature Range	T _{STG}	-55 to +150	°C

1. Non-repetitive current pulse, per Pulse Waveform graph and derated above $T_A = 25 \degree C$ per Pulse Derating Curve.

2. Mounted on 5.0 mm x 5.0 mm copper pad to each terminal.

3. 8.3 ms Single Half-Sine Wave duty cycle = 4 pulses maximum per minute (unidirectional units only).



Asia-Pacific: Tel: +886-2 2562-4117 Email: asiacus@bourns.com

Europe: Tel: +36 88 885 877 Email: eurocus@bourns.com

The Americas:

Tel: +1-951 781-5500 Email: americus@bourns.com



How to Order			
0.11	P4SMA	15	CA - Q
Series — P4SMA = SMA/DO-214AC			
Breakdown Voltage 6.8 to 250 = 6.8 to 250 V _{BR} (Volts)			
Suffix A = 5 % Tolerance Unidirectional Device CA = 5 % Tolerance Bidirectional Device			
AEC-Q101 Suffix — Q = AEC-Q101 Compliant, 13-inch Reel (5000	pcs.)		



WARNING Cancer and Reproductive Harm - www.P65Warnings.ca.gov

* RoHS Directive 2015/863, Mar 31, 2015 and Annex.

** Bourns considers a product to be "halogen free" if (a) the Bromine (Br) content is 900 ppm or less; (b) the Chlorine (Cl) content is 900 ppm or less; and (c) the total Bromine (Br) and Chlorine (Cl) content is 1500 ppm or less.

*** Q suffix for applications requiring appropriate AEC-Q101 compliance for electronic limiters.

Specifications are subject to change without notice.

Users should verify actual device performance in their specific applications.

The products described herein and this document are subject to specific legal disclaimers as set forth on the last page of this document, and at www.bourns.com/docs/legal/disclaimer.pdf.

BOURNS

Maximum Maximum Maximum Maximum Working Maximum Clamping Peak Clamping Peak **Breakdown Voltage** Reverse Peak **Unidirectional Device Bidirectional Device** Voltage Pulse Voltage Pulse V_{BR} (Volts) Reverse Leakage @ I_{pp} Current Current @ Ipp @ V_{RWM} Voltage (8/20 µs) (10/1000 µs) (10/1000 µ (8/20 µs) @ I_T V_{RWM} ٧c V_c (V) IR Ipp Ipp Min. Part No. Marking Part No. Marking Max. (mA) (μA) (V) (V) (A) (A) P4SMA6.8A-Q 6V8AQ P4SMA6.8CA-Q 6V8CQ 1000 10.5 39 14 195 6.45 7.14 10 5.8 P4SMA7.5A-Q 7V5AQ P4SMA7.5CA-Q 7V5CQ 7.13 7.88 10 6.4 500 11.3 36.3 14.7 181.5 P4SMA8.2A-Q 8V2AQ P4SMA8.2CA-Q 8V2CQ 7.79 8.61 10 7.02 200 12.1 33.9 15.7 169.5 P4SMA9.1A-Q 9V1AQ P4SMA9.1CA-Q 9V1CQ 8 65 9.55 1 7.78 50 134 30.6 17.4 153.0 P4SMA10A-Q 10AQ P4SMA10CA-Q 10CQ 9.5 10.5 1 8.55 10 14.5 28.3 18.9 141.5 P4SMA11A-Q 11AQ P4SMA11CA-Q 11CQ 10 5 11 6 1 94 5 156 26.3 20.3 131 5 P4SMA12A-Q 12AQ P4SMA12CA-Q 12CQ 11.4 12.6 1 10.2 5 16.7 24.6 21.7 123.0 P4SMA13A-Q 13AQ P4SMA13CA-Q 13CQ 12.4 13.7 1 11.1 1 18.2 22.5 23.7 112.5 P4SMA15A-Q P4SMA15CA-Q 14.3 27.6 15AQ 15CQ 15.8 1 12.8 1 21.2 19.3 96.5 P4SMA16A-Q P4SMA16CA-Q 16CQ 1 29.3 16AQ 15.2 16.8 1 13.6 22.5 18.2 91.0 18CQ P4SMA18A-Q 18AQ P4SMA18CA-Q 18.9 15.3 25.5 16.1 33.2 80.5 17.1 1 1 P4SMA20A-Q 20AQ P4SMA20CA-Q 20CQ 19 21 1 17.1 1 27.7 14.8 36.0 74.0 P4SMA22A-Q 22AQ P4SMA22CA-Q 22CQ 20.9 23.1 1 18.8 1 30.6 13.4 39.8 67.0 P4SMA24A-Q P4SMA24CA-Q 24AQ 24CQ 22.8 25.2 1 20.5 1 33.2 12.3 43 2 61.5 P4SMA27A-Q 27AQ P4SMA27CA-Q 27CQ 25.7 28.4 1 23.1 1 37.5 10.9 48.8 54.5 P4SMA30A-Q 30AQ P4SMA30CA-Q 30CQ 28 5 31.5 1 25.6 1 414 99 53.8 49.5 P4SMA33A-Q 33AQ P4SMA33CA-Q 33CQ 31.4 34.7 1 28.2 1 45.7 9 59 45 P4SMA36A-Q 36AQ P4SMA36CA-Q 36CQ 34.2 37.8 1 30.8 1 49.9 8.2 64.9 41.0 P4SMA39A-Q 39AQ P4SMA39CA-Q 39CQ 37.1 33.3 1 7.6 70.1 38.0 41 1 53.9 P4SMA43CA-Q 77.1 P4SMA43A-Q 43AQ 43CQ 40.9 45.2 1 36.8 1 59.3 6.9 34.5 47CQ P4SMA47A-Q 47AQ P4SMA47CA-Q 44.7 49.4 40.2 64.8 6.3 84.2 31.5 1 1 P4SMA51A-Q 51AQ P4SMA51CA-Q 51CQ 48.5 53.6 43.6 1 70.1 5.8 91.1 29.0 1 P4SMA56A-Q 56AQ P4SMA56CA-Q 56CQ 53.2 58.8 1 47.8 1 77 5.3 100.1 26.5 P4SMA62A-Q P4SMA62CA-Q 62CQ 1 62AQ 58.9 65.1 1 53 85 4.8 110.5 24.0 P4SMA68A-Q 68AQ P4SMA68CA-Q 68CQ 64.6 71.4 1 58.1 1 92 4.5 119.6 22.5 P4SMA75A-Q 75AQ P4SMA75CA-Q 75CQ 713 78 8 1 64 1 103 134 20 1 4 P4SMA82A-Q 82AQ P4SMA82CA-Q 82CQ 77.9 86.1 1 70.1 1 113 3.6 146.9 18.0 P4SMA91A-Q 91AQ P4SMA91CA-Q 91CQ 86.5 95.5 1 77.8 1 125 3.3 162.5 16.5 100AQ P4SMA100A-Q P4SMA100CA-Q 100CQ 85.5 1 178 95 105 1 137 3 15 P4SMA110A-Q 110AQ P4SMA110CA-Q 110CQ 105 116 1 94 1 152 27 1976 13 5 P4SMA120A-Q 120AQ P4SMA120CA-Q 120CQ 114 126 1 102 1 165 2.5 214.5 12.5 P4SMA130A-Q 130AQ P4SMA130CA-Q 130CQ 124 137 1 179 2.3 232.7 11.5 111 1 P4SMA150A-Q 150AQ P4SMA150CA-Q 150CQ 143 158 1 128 1 207 2 269 10 P4SMA160A-Q 160AQ P4SMA160CA-Q 160CQ 152 168 1 136 1 219 1.9 284.7 9.5 P4SMA170A-Q 170AQ P4SMA170CA-Q 170CQ 162 179 1 145 1 234 1.8 304.2 9.0 P4SMA180A-Q 180AQ 180CQ 319.8 P4SMA180CA-Q 189 1 154 246 85 171 1 17 P4SMA200A-Q 200AQ P4SMA200CA-Q 200CQ 190 210 1 171 274 1.5 356.2 7.5 1 P4SMA220A-Q 220AQ P4SMA220CA-Q 220CQ 209 231 1 185 1 328 1.3 426.4 6.5 P4SMA250A-Q 250AQ P4SMA250CA-Q 250CQ 237 263 1 214 1 344 1.2 447.2 6.0

Electrical Characteristics (@ T_A = 25 °C Unless Otherwise Noted)

Notes: 1. Suffix 'A' denotes a 5 % tolerance unidirectional device.

2. Suffix 'CA' denotes a 5 % tolerance bidirectional device.

Specifications are subject to change without notice.

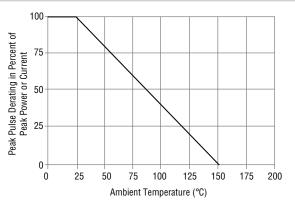
Users should verify actual device performance in their specific applications.

The products described herein and this document are subject to specific legal disclaimers as set forth on the last page of this document, and at www.bourns.com/docs/legal/disclaimer.pdf

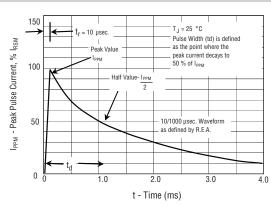
BOURNS

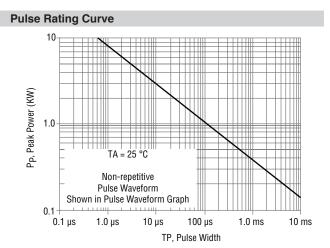
Rating & Characteristic Curves

Pulse Derating Curve

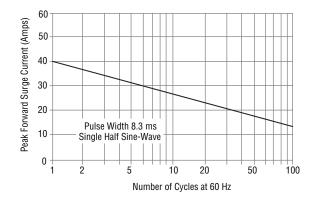


Pulse Waveform

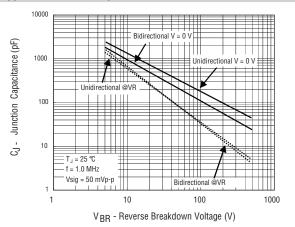




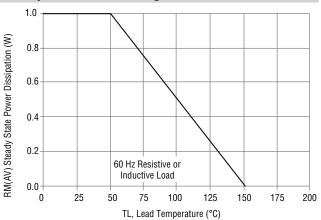
Maximum Non-Repetitive Surge Current



Typical Junction Capacitance



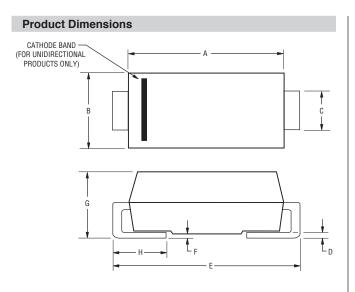
Steady State Power Derating Curve



Specifications are subject to change without notice.

Users should verify actual device performance in their specific applications.

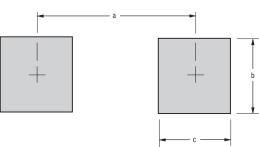
The products described herein and this document are subject to specific legal disclaimers as set forth on the last page of this document, and at www.bourns.com/docs/legal/disclaimer.pdf.



Dimension	SMA (DO-214AC)
А	3.99 - 4.50
~	(0.157 - 0.177)
В	2.54 - 2.79
D	(0.100 - 0.110)
С	1.25 - 1.65
U	(0.049 - 0.065)
D	0.15 - 0.31
	(0.006 - 0.012)
F	4.93 - 5.28
E	(0.194 - 0.208)
F	0.203 (0.008) MAX.
	(0.008) MAX.
G	1.98 - 2.29
	(0.078 - 0.090)
Н	0.76 - 1.52
	(0.030 - 0.060)

DIMENSIONS: MM (INCHES)

Recommended Footprint



BOURNS

Dimension	SMA (DO-214AC)
a (Max.)	2.70
	(0.106)
b (Min.)	2.10
	(0.083)
c (Min.)	1.27
	(0.050)

DIMENSIONS: $\frac{MM}{(INCHES)}$

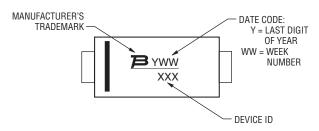
Physical Specifications

Case	
Polarity	Cathode band indicates unidirectional device
	No cathode band indicates bidirectional device

Environmental Specifications

Moisture Sensitivity Level1
ESD Classification (HBM)

Typical Part Marking



Specifications are subject to change without notice.

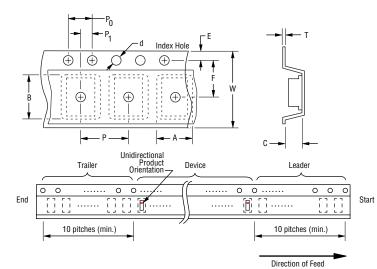
Users should verify actual device performance in their specific applications.

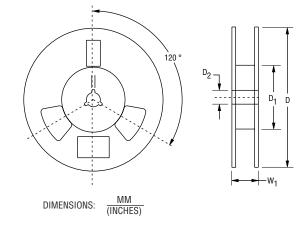
The products described herein and this document are subject to specific legal disclaimers as set forth on the last page of this document, and at www.bourns.com/docs/legal/disclaimer.pdf.

BOURNS

Packaging Information

The product will be dispensed in tape and reel format (see diagram below).





Devices are packed in accordance with EIA 481 standard specifications shown here.

Itom	Cumhal	SMA (DO-214AC)	
Item	Symbol	13-Inch Reel	
Carrier Width	А		
		(0.114 ± 0.008)	
Carrier Length	в	5.50 ± 0.20	
		(0.217 ± 0.008)	
Carrier Depth	С	$\frac{2.26 \pm 0.20}{(0.089 \pm 0.008)}$	
	1	(0.009 ± 0.008) 1.50 ± 0.10	
Sprocket Hole	d	$\frac{1.30 \pm 0.10}{(0.061 \pm 0.004)}$	
Deel Outside Dismeter		330	
Reel Outside Diameter	D	(12.992)	
Reel Inner Diameter	D ₁	50.0 MIN.	
	1	(1.969)	
Feed Hole Diameter	D ₂	$\frac{13.0 \pm 0.20}{(0.512 \pm 0.000)}$	
	-	(0.512 ± 0.008) 1.75 ± 0.10	
Sprocket Hole Position	E	$\frac{1.75 \pm 0.10}{(0.069 \pm 0.004)}$	
Durach Hala Davitian	F	5.50 ± 0.05	
Punch Hole Position		$\overline{(0.217 \pm 0.002)}$	
Punch Hole Pitch	Р	4.00 ± 0.10	
	ļ '	(0.157 ± 0.004)	
Sprocket Hole Pitch	Po	$\frac{4.00 \pm 0.10}{(0.157 \pm 0.001)}$	
	0	(0.157 ± 0.004)	
Embossment Center	P1	$\frac{2.00 \pm 0.05}{(0.079 \pm 0.002)}$	
		(0.079 ± 0.002) 0.30 ± 0.10	
Overall Tape Thickness	T	$\frac{0.30 \pm 0.10}{(0.012 \pm 0.004)}$	
- 140 H	w	12.00 ± 0.30	
Tape Width		$\frac{1}{(0.472 \pm 0.012)}$	
Deel Width	14/	18.4 (0.75 MAX.	
Reel Width	W1	(0.724) MAX.	
Quantity per Reel		5000	

REV. 03/20

Specifications are subject to change without notice. Users should verify actual device performance in their specific applications. The products described herein and this document are subject to specific legal disclaimers as set forth on the last page of this document, and at <u>www.bourns.com/docs/legal/disclaimer.pdf</u>.

Legal Disclaimer Notice

This legal disclaimer applies to purchasers and users of Bourns[®] products manufactured by or on behalf of Bourns, Inc. and its affiliates (collectively, "Bourns").

Unless otherwise expressly indicated in writing, Bourns[®] products and data sheets relating thereto are subject to change without notice. Users should check for and obtain the latest relevant information and verify that such information is current and complete before placing orders for Bourns[®] products.

The characteristics and parameters of a Bourns[®] product set forth in its data sheet are based on laboratory conditions, and statements regarding the suitability of products for certain types of applications are based on Bourns' knowledge of typical requirements in generic applications. The characteristics and parameters of a Bourns[®] product in a user application may vary from the data sheet characteristics and parameters due to (i) the combination of the Bourns[®] product with other components in the user's application, or (ii) the environment of the user application itself. The characteristics and parameters of a Bourns[®] product also can and do vary in different applications and actual performance may vary over time. Users should always verify the actual performance of the Bourns[®] product in their specific devices and applications, and make their own independent judgments regarding the amount of additional test margin to design into their device or application to compensate for differences between laboratory and real world conditions.

Unless Bourns has explicitly designated an individual Bourns[®] product as meeting the requirements of a particular industry standard (e.g., ISO/TS 16949) or a particular qualification (e.g., UL listed or recognized), Bourns is not responsible for any failure of an individual Bourns[®] product to meet the requirements of such industry standard or particular qualification. Users of Bourns[®] products are responsible for ensuring compliance with safety-related requirements and standards applicable to their devices or applications.

Bourns[®] products are not recommended, authorized or intended for use in nuclear, lifesaving, life-critical or life-sustaining applications, nor in any other applications where failure or malfunction may result in personal injury, death, or severe property or environmental damage. Unless expressly and specifically approved in writing by two authorized Bourns representatives on a case-by-case basis, use of any Bourns[®] products in such unauthorized applications might not be safe and thus is at the user's sole risk. Life-critical applications include devices identified by the U.S. Food and Drug Administration as Class III devices and generally equivalent classifications outside of the United States.

Bourns expressly identifies those Bourns[®] standard products that are suitable for use in automotive applications on such products' data sheets in the section entitled "Applications." Unless expressly and specifically approved in writing by two authorized Bourns representatives on a case-by-case basis, use of any other Bourns[®] standard products in an automotive application might not be safe and thus is not recommended, authorized or intended and is at the user's sole risk. If Bourns expressly identifies a sub-category of automotive application in the data sheet for its standard products (such as infotainment or lighting), such identification means that Bourns has reviewed its standard product and has determined that if such Bourns[®] standard product is considered for potential use in automotive applications, it should only be used in such sub-category of automotive applications. Any reference to Bourns[®] standard product in the data sheet as compliant with the AEC-Q standard or "automotive grade" does not by itself mean that Bourns has approved such product for use in an automotive application.

Bourns[®] standard products are not tested to comply with United States Federal Aviation Administration standards generally or any other generally equivalent governmental organization standard applicable to products designed or manufactured for use in aircraft or space applications. Bourns expressly identifies Bourns[®] standard products that are suitable for use in aircraft or space applications on such products' data sheets in the section entitled "Applications." Unless expressly and specifically approved in writing by two authorized Bourns representatives on a case-by-case basis, use of any other Bourns[®] standard product in an aircraft or space application might not be safe and thus is not recommended, authorized or intended and is at the user's sole risk.

The use and level of testing applicable to Bourns[®] custom products shall be negotiated on a case-by-case basis by Bourns and the user for which such Bourns[®] custom products are specially designed. Absent a written agreement between Bourns and the user regarding the use and level of such testing, the above provisions applicable to Bourns[®] standard products shall also apply to such Bourns[®] custom products.

Users shall not sell, transfer, export or re-export any Bourns[®] products or technology for use in activities which involve the design, development, production, use or stockpiling of nuclear, chemical or biological weapons or missiles, nor shall they use Bourns[®] products or technology in any facility which engages in activities relating to such devices. The foregoing restrictions apply to all uses and applications that violate national or international prohibitions, including embargos or international regulations. Further, Bourns[®] products and Bourns technology and technical data may not under any circumstance be exported or re-exported to countries subject to international sanctions or embargoes. Bourns[®] products may not, without prior authorization from Bourns and/or the U.S. Government, be resold, transferred, or re-exported to any party not eligible to receive U.S. commodities, software, and technical data.

To the maximum extent permitted by applicable law, Bourns disclaims (i) any and all liability for special, punitive, consequential, incidental or indirect damages or lost revenues or lost profits, and (ii) any and all implied warranties, including implied warranties of fitness for particular purpose, non-infringement and merchantability.

For your convenience, copies of this Legal Disclaimer Notice with German, Spanish, Japanese, Traditional Chinese and Simplified Chinese bilingual versions are available at:

Web Page: <u>http://www.bourns.com/legal/disclaimers-terms-and-policies</u> PDF: <u>http://www.bourns.com/docs/Legal/disclaimer.pdf</u>